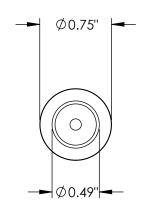
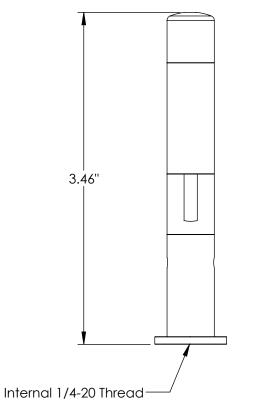
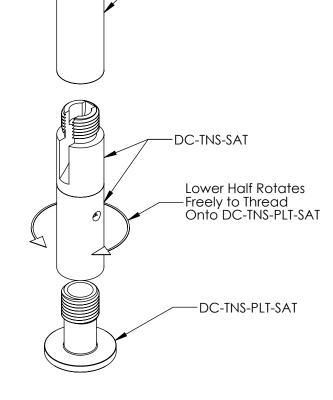
revision block		
REV	DESCRIPTION	DATE

DG-25-SAT





For 5/64" & 3/32" Cable Only



Unless otherwise specified
1. Dimensions are in inches

CHECKED BY

- Tolerances are:
- .XX ±.01 .XXX ±.005 Angles 1°
- Break all edges .005 min
 Finish 63 micro inches
- 5. Dimensions apply after finish 6. Concentricity = .025 TIR

DRAWN BY RDK REV IN

PROPRIETARY AND CONFIDENTIAL

This drawing and these specifications are the exclusive property of GRIPLOCK SYSTEMS INC. and shall not be divulged, reproduced, copied, or used as the basis for the manufacture or sale of apparatus without the express written authorization of GRIPLOCK SYSTEMS INC.

REF: DATE: 05/22/07

MATERIAL: SATIN CHROMIUM PLATED BRASS

SCALE: 1:1 FILE: DG-TNS-SAT c



GRIPLOCK SYSTEMS

410 Palm Ave. Loft A18, Carpinteria, CA93013 Phone (805) 566-0064 Fax (805) 566-0065

PART NUMBER: DG-TNS-SAT

DESCRIPTION: Tensioning Glider w/ Base

Plate